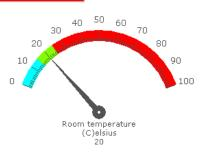
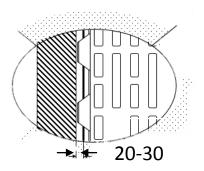
## ULTRAFLEX Installation instructions

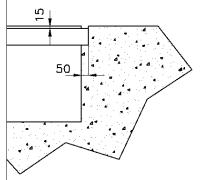
- Do not start with installation before the material has reached core temperature between 10-25°C (50-77°F). Let the slats acclimate for at least 24 hours at the normal room temperature.
- During istallation the house temperature must remain between 18-22° (64-72°F). (normal room temperature)





- Make sure there is an expansion gap (aprox. 20-30 mm) from the wall to the middle of the last support.
- If tools to be used to assemble the slats, please use a rubber hammer only.





- Support beams require 50 mm wide support edge.
  Ultraflex slats are 15 mm higher than the top of the
- beams

